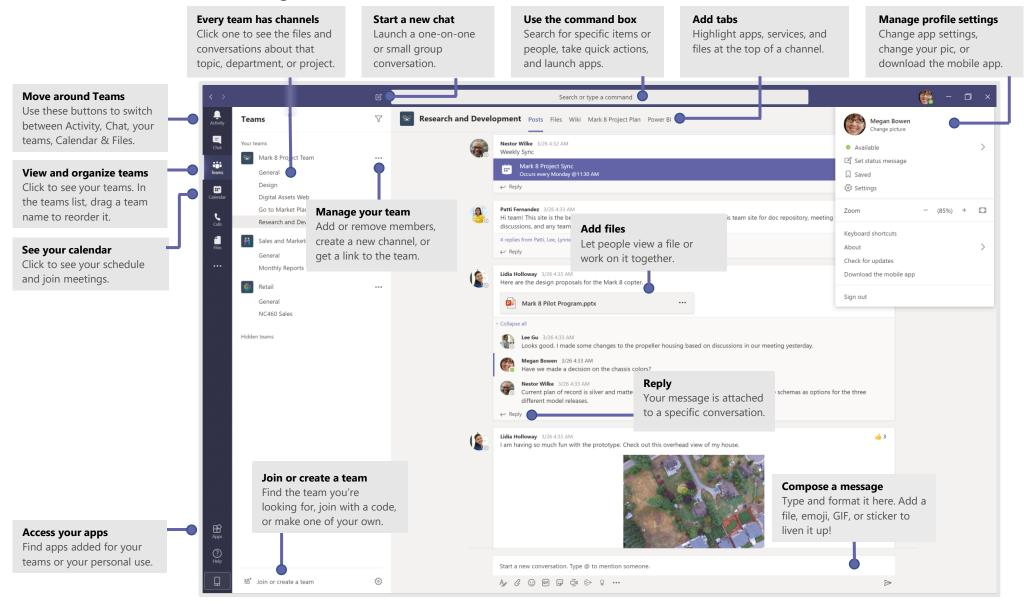
Quick Start Guide

New to Microsoft Teams? Use this guide to learn the basics.



Sign in

In Windows, click **Start Start Start Start Start**

On Mac, go to the **Applications** folder and click **Microsoft Teams**. On mobile, tap the **Teams** icon. Then sign in with your Microsoft 365 username and password. (If you're using Teams free, sign in with that username and password.)

- Sign in
Email, phone, or Skype
Next
lo account? Create one!
lo account? Create one! ian't access your account?

Start a conversation

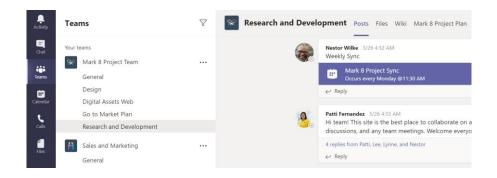
With the whole team... Select **Teams** ch, pick a team and channel, write your message, and click **Send** \triangleright .

With a person or group... Click **New chat** \mathbb{C} , type the name of the person or group in the **To** field, write your message, and click **Send** \geq .

5 repli	es from Franz, Giselle, and Inna	
₽	Kadji Bell 9:50 AM I thought the client wanted to include a section about the buy one get of as well? Originally it was slated for August but she mentioned she got the sply	
Start	a new conversation, use @ to mention someone	

Pick a team and channel

A *team* is a collection of people, conversations, files, and tools—all in one place. A *channel* is a discussion in a team, dedicated to a department, project, or topic. Select **Teams** and choose a team. Pick a channel to explore **Posts**, **Files**, and other tabs.



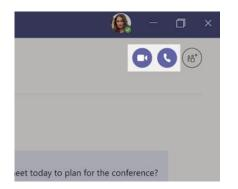
Start an impromptu meeting

Click **Meet now** \bigcirc under the area where you type a message to start a meeting in a channel. (If you click **Reply**, then **Meet now** \bigcirc , the meeting is based on that conversation.) Enter a name for the meeting, then start inviting people.

5 replies from Enrico, Pradeep, Megan, and Adele
🛱 Meeting ended: 19m 29s
← Reply
Start a new conversation. Type @ to mention somec
A C 😳 💷 😳 🖸 …

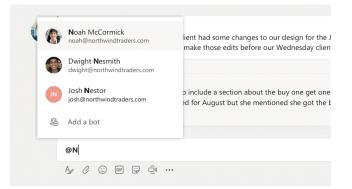
Make video and audio calls

Click **Video call** \Box ⁴ or **Audio call** & to call someone from a chat. To dial a number, click **Calls** & on the left and enter a phone number. View your call history and voicemail in the same area.



@mention someone

To get someone's attention, type **@**, then their name (or pick them from the list that appears). Type **@team** to message everyone in a team or **@channel** to notify everyone who favorited that channel.



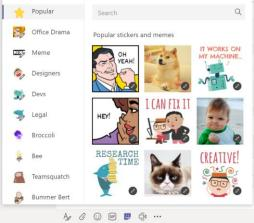
Reply to a post

Channel posts are organized by date and then threaded. Find the thread you want to reply to, then click **Reply**. Add your thoughts and click **Send** \triangleright .

6	Babak Shammas 925 AM Daniela, Daichi mentioned that the client had some changes to our design for the July promotional splash page. Could you make those edits before our Wednesday client sync?
	S replies from Franz, Giselle, and Inna
	Kadji Bell 950AM I thought the client wanted to include a section about the buy one get one offer as well? Originally it was slated for August but she mentioned she got the budget.
	← Reply
	Start a new conversation, use @ to mention someone

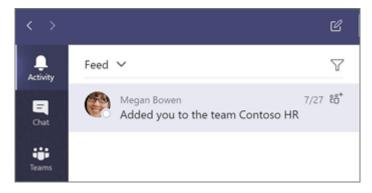
Add an emoji, meme, or GIF

Click **Sticker** Growthere box where you type your message, then pick a meme or sticker from one of the categories. There are also buttons for adding an emoji or GIF.



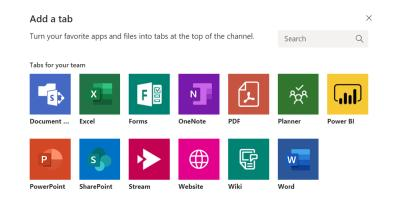
Stay on top of things

Click **Activity** \square on the left. The **Feed** shows you all your notifications and everything that's happened lately in the channels you follow. To set up notifications for a channel, choose **...** next to the channel name, then **Channel notifications**.



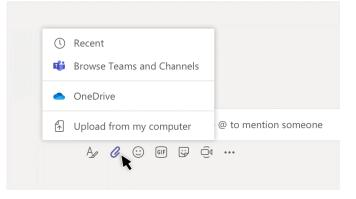
Add a tab in a channel

Click + by the tabs at the top of the channel, click the app you want, and then follow the prompts. Use **Search** if you don't see the app you want.



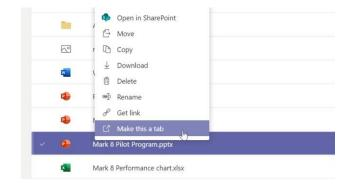
Share a file

Click **Attach** \mathscr{O} under the box where you type messages, select the file location and then the file you want. Depending on the location of the file, you'll get options for uploading a copy, sharing a link, or other ways to share.



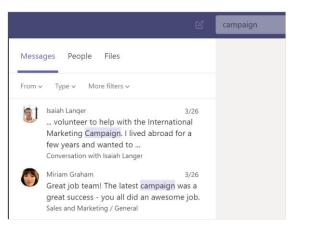
Work with files

Click **Files** on the left to see all files shared across all of your *teams*. Click **Files** at the top of a channel to see all files shared in that *channel*. Click **More options** ... next to a file to see what you can do with it. In a channel, you can instantly turn a file into a tab at the top!



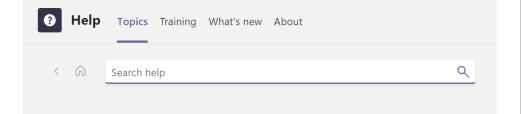
Search for stuff

Type a phrase in the command box at the top of the app and press Enter. Then select the **Messages**, **People**, or **Files** tab. Select an item or use the filters to refine your results.



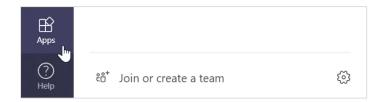
Get help in Teams

Click **Help** on the left, then choose **Topics**, **Training**, or **What's new**. In help, browse the tabs or search for a topic you're interested in.



Add apps

Click **Apps** B on the left. Here, you can select apps you want to use in Teams, choose the appropriate settings, and **Add**.



Next steps with Microsoft Teams

See what's new in Office

Explore the new and improved features in Microsoft Teams and the other Office apps. Visit **https://go.microsoft.com/fwlink/?linkid=871117** for more information.

Get free training, tutorials, and videos for Microsoft Teams

Ready to dig deeper into the capabilities that Microsoft Teams has to offer? Visit **https://go.microsoft.com/fwlink/?linkid=2008318** to explore our free training options.

Send us your feedback

Love Microsoft Teams? Got an idea for improvement to share with us? On the left side of the app, click **Help** ? > **Give feedback**. Thank you!

Get other Quick Start Guides

To download our free Quick Start Guides for your other favorite apps, go to https://go.microsoft.com/fwlink/?linkid=2008317.